

hase numbe

Color Finishes
Temperature (Diamond)

Reflector

1.To build a product code in our configurator select the specify button on the base model # product page

2. To build a manual product code on this datasheet choose from the options listed below in blue font and add the suffix to the base model #

#### **GENERAL**

Series: Bioniq
Subseries: Bioniq Round Adjustable
Brand: Prolicht
Division: Architectural
Mounting Type: Recessed
Mounting Location: Ceiling
Subcategory: Downlight

### **PHYSICAL**

Shape: Round
Diameter (mm): 139
Diameter (in): 5 ½
Height (mm): 137
Height (in): 5 ¾
Ceiling Thickness (mm): 10 / 12.5 / 15
Coiling Thickness (in): 2/8 or 1 / 2 or 9/16

Ceiling Thickness (in): 3/8 or 1/2 or 9/16Min. Recessing Depth (mm): 150Min. Recessing Depth (in):  $5\frac{7}{8}$ 

Light Distribution: Adjustable / Downlight

Weight (kg): 0.853 Weight (lbs): 1.88

Fixture Finish: SSR / BKV / CWI / CRY / HAB / UFT / ITA / RUA / FTG / MYG / LOD / PUS / FRO / FUP / KIA / POP / BLS / SPG / MEY / GOH / GUM / CHC / COM / ABZ / JAG / OBR / MOS / ROR

Fixture Material: Aluminum Die Cast Cut-out Measurements: 130mm / 5 1/8"

### **ELECTRICAL**

Lamp Type: LED (Zhaga Standard)

Input Wattage (W): 28.6

Total Output Wattage (W): 26.4

Dimming: Tri-Mode (Non-Dimming and Phase Dimming (120Vac only) and 0-10V Dimming)

Driver Included: No

Driver Location: Recessed Housing

Driver Type: Constant Current - Universal

Driver Class: Class 2

Housing: See components

Input Voltage (V): 120 - 277

Constant Current (MA): 700

### LED

Number of LEDs: 1

Color Temperature (°K): 2700 / 3000 / 3500 / 4000

Max. Delivered Lumen (lm): 1180 / 1930 / 2029 / 2070

Nominal Lumen (lm): 3210 / 3290 / 3459 / 3530

CRI: >90 CRI

Lamp Life (hrs): 50000

### OPTICAL


Reflector°: 10 / 18 / 36

Adjustability: Rotational 355°; Tilt 30°

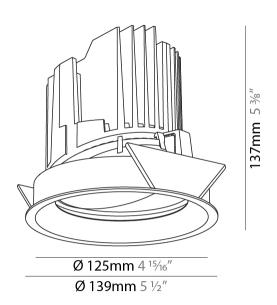
### **RATINGS AND CERTIFICATIONS**

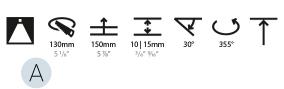
Certified By: Certified for North American Standards

IP rating: IP54







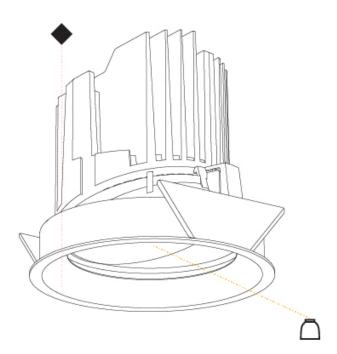


Page 1/10



A35242-

| PROJECT   |   |
|-----------|---|
| ТҮРЕ      | _ |
| SPECIFIER | _ |
| QUANTITY  | _ |
| DATE      | _ |







| A35296      | <b>-</b> .           | -                     | -         |
|-------------|----------------------|-----------------------|-----------|
| base number | Color<br>Temperature | Finishes<br>(Diamond) | Reflector |

1.To build a product code in our configurator select the specify button on the base model # product page

2. To build a manual product code on this datasheet choose from the options listed below in blue font and add the suffix to the base model #

#### **GENERAL**

| Series: Bioniq                          |
|---|
| Subseries: Bioniq Round Semi Adjustable |
| Brand: Prolicht                         |
| Division: Architectural                 |
| Mounting Type: Recessed                 |
| Mounting Location: Ceiling              |
| Subcategory: Downlight                  |

| Mounting Location: Ceiting   |   |
|--|---|
| Subcategory: Downlight   |   |
| PHYSICAL   |   |
| Shape: Round   |   |
| Diameter (mm): 139   |   |
| Diameter (in): 5 ½   |   |
| Height (mm): 137   |   |
| Height (in): 5 <sup>3</sup> / <sub>8</sub>                               |   |
| Ceiling Thickness (mm): 10 / 12.5 / 15                                   |   |
| Ceiling Thickness (in): 3/8 or 1/2 or 9/16                               |   |
| Min. Recessing Depth (mm): 150   |   |
| Min. Recessing Depth (in): $5\frac{7}{8}$                                |   |
| Light Distribution: Adjustable / Downlight                               |   |
| Weight (kg): 0.856   |   |
| Weight (lbs): 1.89   |   |
| Fixture Finish: SSR / BKV / CWI / CRY / HAB / UFT / ITA / RUA / FTG / MY | G |

LOD / PUS / FRO / FUP / KIA / POP / BLS / SPG / MEY / GOH / GUM / CHC COM / ABZ / JAG / OBR / MOS / ROR

Fixture Material: Aluminum Die Cast Cut-out Measurements: 130mm / 5 1/8"

### **ELECTRICAL**

Lamp Type: LED (Zhaga Standard)

Input Wattage (W): 28.6 Total Output Wattage (W): 26

Dimming: Tri-Mode (Non-Dimming and Phase Dimming (120Vac only) and 0-10V Dimming)

Driver Included: No

Driver Location: Recessed Housing

Driver Type: Constant Current - Universal

Driver Class: Class 2

Housing: See components

Input Voltage (V): 120 - 277

Constant Current (MA): 700

Number of LEDs: 1

Color Temperature (°K): 2700 / 3000 / 3500 / 4000

Max. Delivered Lumen (lm): 2030 / 2080 / 2185 / 2230

Nominal Lumen (lm): 3210 / 3290 / 3459 / 3530

CRI: >90 CRI

Efficiency (%): 0.631 Lamp Life (hrs): 50000


Reflector°: 20 / 40 / 60

Adjustability: Rotational 355°; Tilt 10°

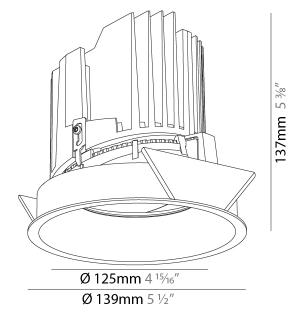
### **RATINGS AND CERTIFICATIONS**

Certified By: Certified for North American Standards

IP rating: IP20

















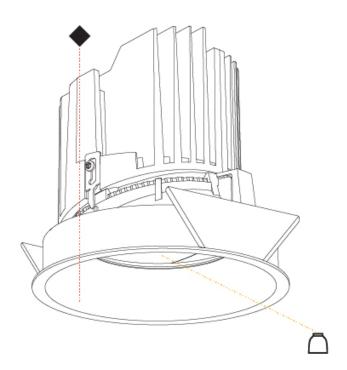






A35296-

| PROJECT   |  |
|-----------|--|
| TYPE      |  |
| SPECIFIER |  |
| QUANTITY  |  |
| DATE      |  |







| A35308      |             | -         | -         |
|-------------|-------------|-----------|-----------|
| base number | Color       | Finishes  | Reflector |
|             | Temperature | (Diamond) | Options   |

1.To build a product code in our configurator select the specify button on the base model # product page

2. To build a manual product code on this datasheet choose from the options listed below in blue font and add the suffix to the base model #

### **GENERAL**

| Series: Bioniq                          |
|---|
| Subseries: Bioniq Round Semi Adjustable |
| Brand: Prolicht                         |
| Division: Architectural                 |
| Mounting Type: Recessed                 |
| Mounting Location: Ceiling              |
| Subcategory: Downlight                  |

| Mounting Location: Ceiting   |
|--|
| Subcategory: Downlight   |
| PHYSICAL   |
| Shape: Round   |
| Diameter (mm): 139   |
| Diameter (in): 5 ½   |
| Height (mm): 137   |
| Height (in): 5 $\frac{3}{4}$   |
| Ceiling Thickness (mm): 10 / 12.5 / 15   |
| Ceiling Thickness (in): 3/8 or 1/2 or 9/16   |
| Min. Recessing Depth (mm): 150   |
| Min. Recessing Depth (in): 5 $\frac{7}{8}$   |
| Light Distribution: Adjustable / Downlight   |
| Weight (kg): 0.856   |
| Weight (lbs): 1.89   |
| Fixture Finish: SSR / BKV / CWI / CRY / HAB / UFT / ITA / RUA / FTG / MYG<br>LOD / PUS / FRO / FUP / KIA / POP / BLS / SPG / MEY / GOH / GUM / CHC / |
|  |

Fixture Material: Aluminum Die Cast Cut-out Measurements: 130mm / 5 1/8"

**ELECTRICAL** 

Lamp Type: LED (Zhaga Standard)

COM / ABZ / JAG / OBR / MOS / ROR

Input Wattage (W): 28.6 Total Output Wattage (W): 26

Dimming: Tri-Mode (Non-Dimming and Phase Dimming (120Vac only) and 0-10V Dimming)

Driver Included: No

Driver Location: Recessed Housing

Driver Type: Constant Current - Universal

Driver Class: Class 2

Housing: See components

Input Voltage (V): 120 - 277

Constant Current (MA): 700

Number of LEDs: 1

Color Temperature (°K): 2700 / 3000 / 3500 / 4000

Max. Delivered Lumen (lm): 1890 / 1930 / 2028 / 2070

Nominal Lumen (lm): 3210 / 3290 / 3459 / 3530

CRI: >90 CRI

Efficiency (%): 0.631 Lamp Life (hrs): 50000


Reflector°: 20 / 25 / 40

Adjustability: Rotational 355°; Tilt 10°

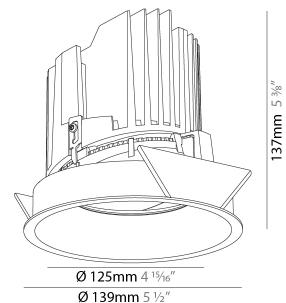
**RATINGS AND CERTIFICATIONS** 

Certified By: Certified for North American Standards

IP rating: IP54



















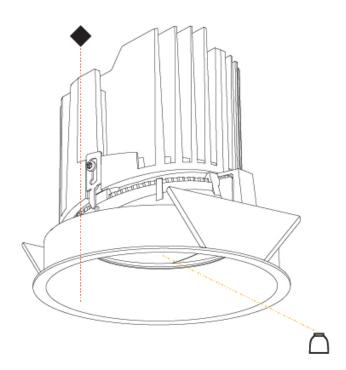






A35308-

| PROJECT   |  |
|-----------|--|
| ТҮРЕ      |  |
| SPECIFIER |  |
| QUANTITY  |  |
| DATE      |  |







### **BIONIQ ROUND WALLWASH RECESSED**

| A37858      |             | -         | -         |
|-------------|-------------|-----------|-----------|
| base number | Color       | Finishes  | Reflector |
|             | Temperature | (Diamond) | Options   |

1.To build a product code in our configurator select the specify button on the base model # product page

2. To build a manual product code on this datasheet choose from the options listed below in blue font and add the suffix to the base model #

### **GENERAL**

| Series: Bioniq                   |  |
|----------------------------------|--|
| Subseries: Bioniq Round Wallwash |  |
| Brand: Prolicht                  |  |
| Division: Architectural          |  |
| Mounting Type: Recessed          |  |
| Mounting Location: Ceiling       |  |
| Subcategory: Downlight           |  |

| Subcategory: Downlight                      |
|---|
| PHYSICAL                                    |
| Shape: Round                                |
| Diameter (mm): 139                          |
| Diameter (in): 5 ½                          |
| Height (mm): 137                            |
| Height (in): 5 3/8                          |
| Ceiling Thickness (mm): 10 / 12.5 / 15 / 25 |
| Ceiling Thickness (in): 3/8 or 1/2 or 9/16  |
| Min. Recessing Depth (mm): 150              |
| Min. Recessing Depth (in): 5 1/8            |
| Light Distribution: Adjustable / Asymmetric |
| Weight (kg): 0.865                          |
| Weight (lbs): 1.9                           |
|   |

Fixture Finish: SSR / BKV / CWI / CRY / HAB / UFT / ITA / RUA / FTG / MYG / LOD / PUS / FRO / FUP / KIA / POP / BLS / SPG / MEY / GOH / GUM / CHC / COM / ABZ / JAG / OBR / MOS / ROR

Fixture Material: Aluminum Die Cast Cut-out Measurements: 130mm / 5 1/8"

### **ELECTRICAL**

Lamp Type: LED (Zhaga Standard) Input Wattage (W): 28.6 Total Output Wattage (W): 26 Dimming: Tri-Mode (Non-Dimming and Phase Dimming (120Vac only) and 0-10V Dimming) Driver Included: No

Driver Location: Recessed Housing Driver Type: Constant Current - Universal Housing: See components

Input Voltage (V): 120 - 277 Constant Current (MA): 700

### LED

Number of LEDs: 1

Color Temperature (°K): 2700 / 3000 / 3500 / 4000 Max. Delivered Lumen (lm): 1890 / 1930 / 2028 / 2070

Nominal Lumen (lm): 3210 / 3290 / 3459 / 3530 CRI: >90 CRI

Lamp Life (hrs): 50000

### OPTICAL

Reflector°: 20 / 25 / 40

Adjustability: Fixed

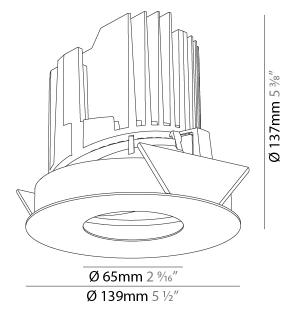
### **RATINGS AND CERTIFICATIONS**

Certified By: Certified for North American Standards

IP rating: IP20





















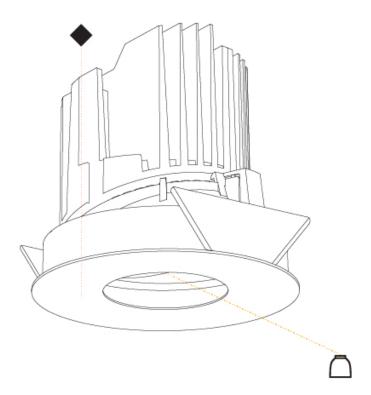




# **BIONIQ ROUND WALLWASH RECESSED**

A37858-

| ROJECT   |
|----------|
| YPE      |
| PECIFIER |
| UANTITY  |
| ATE      |
|          |







## **BIONIQ**

COLOR FINISH CHART

| PROJECT   |  |  |
|-----------|--|--|
| TYPE      |  |  |
| SPECIFIER |  |  |
| QUANTITY  |  |  |
| DATE      |  |  |

### **Fixture Finish**



**Digital:** Not all screens are calibrated the same, and therefore, colors will appear differently between screens. **Physical:** When texture is involved, there will be variations in color, character and tone within a product series and between product families.

**Gun Metal:** No Gun Metal finish is alike. It combines a mixture of transparent and black color particles which ensures a highly individual effect and no luminaire being identical. **Champagne Cream, Copper Mine, Ancient Bronze + Jazz Gold:** These finishes have slight fading from specific powder coating production. Each luminaire will slightly vary.





# **BIONIQ**

## **LEGEND**

| $\downarrow$  | floor-mounted  | ¥        | pivotable  | *               | special LED (upon request) RGB, RGBW, tunable,<br>gold+, meat+, art+, fashion+                 |
|---------------|--|----------|--|-----------------|--|
| ラ             | wall and ceiling: recessed and surface mounted               | S        | rotating   | 0               | warm dim / natural dimming LED   |
| 1             | ceiling-mounted and wall-mounted                             | Œ        | illuminate tilted  | 0               | rechargeable battery powered   |
| $\rightarrow$ | wall-mounted   | I        | color of suspension cable                                    | ill<br>neo      | fixture with natural vivid LED (upon request)  |
| Y             | omni-directional light distribution                          | 1        | length of suspension cable                                   | CRI             | color rendering index  |
| Ä             | direct light distribution                                    |          | reflector degree selection                                   | (K)             | color temperature  |
| X             | direct/indirect light distribution                           | s s      | super spot   | (M)             | lumen (luminous flux)  |
| Y             | indirect light distribution                                  | *        | lens   | ₩               | efficacy (lumens per watt)   |
|               | asymmetric light distribution                                | 8        | lens pack  | UGR             | Unified Glare Rating (UGR) range from 5-40   |
| A             | aura light distribution                                      | 0        | shine ring   | *               | marine grade (AISI 316 stainless steel)  |
| R             | round wall or ceiling cut-out                                | 0        | integrated shine ring with diffuser                          | 3               | walk on  |
| Z)            | square wall or ceiling cut-out                               |          | free individual colors 01-29                                 | <b>②</b>        | drive on   |
| 4             | the supplied jig specifies the cutout dimensions             | ē        | individual colors: 00 (free of charge), 01-25 (extra charge) | DSC             | Dark Sky Compliance  |
| <b>G</b> +.→  | minimum distance (meters) lamp - object                      | <b>♦</b> | luminaire part to be colored (F1)                            | Ġ               | Americans with Disabilities Act (less than 4" off the wall located between 27"-84" from floor) |
| $\hat{\pm}$   | recessed depth   |          | luminaire part to be colored (F2)                            |                 | lamp protected against explosion   |
| <b></b>       | ceiling thickness in mm                                      |          | luminaire part to be colored (F3)                            |                 | blown glass using traditional methods by master glass blower                                   |
| 1             | ceiling thickness selection                                  |          | luminaire part to be colored (F4)                            | <b>(</b> )      | acoustic material  |
|               | dimmable DP (phase), DV (0-10V), DD (dali), DS (step-dim)    | •        | luminaire part to be colored (F5)                            |                 | protection class I, protection insulation  |
| <u></u>       | included or excluded LED driver/transformer/<br>control gear | •        | color of 3-circuit adaptor                                   |                 | protection class II, protection insulation   |
| 8             | separately switchable  | $\odot$  | indirect diffuser  | . <b>(1)</b>    | ETL Certified to UL and CSA Standards  |
| <b>9</b>      | sensor   | O        | direct diffuser  | շ <b>(Մ</b> ) տ | UL Certified to UL and CSA Standards   |
|               | remote control   | 1        | ball-proof (upon request)                                    | <b>(1)</b>      | CSA Certified to UL and CSA Standards  |
| J             | available upon request                                       | 0        | accessory  | <b>Z</b> )      | Certified for North American Standards   |

### **IP RATING**

| IP20 | protected against ingress of solid bodies greater than 12.5mm (finger)  |
|------|---|
| IP33 | protected against ingress of solid bodies greater than 2.5mm<br>protected against sprays of water up to 60 degrees from the vertical (rain)   |
| IP40 | protected against ingress of solid bodies greater than 1mm (wire) no protection against the ingress of moisture                               |
| IP43 | protected against ingress of solid bodies greater than 1mm (wire) protected against sprays of water up to 60 degrees from the vertical (rain) |
| IP44 | protected against ingress of solid bodies greater than 1mm (wire) protected against water splashed from all directions                        |
| IP54 | protected against limited ingress of dust (wet rooms/covered outdoor areas) protected against water splashed from all directions              |
| IP65 | protected against ingress of dust protected against jets of water   |
| IP66 | protected against ingress of dust<br>protected against powerful jets of water or heavy seas   |
| IP67 | protected against ingress of dust protected against immersion of water between 15cm - 1m for 30 minutes                                       |
| IP68 | protected against ingress of dust protected against immersion of water under pressure for long periods  |

### **IK RATING**

| IK02  | protected against 0.2 joules impact (equivalent to 0.25kg mass dropped from 80mm above the surface)   |
|-------|---|
| ІКОЗ  | protected against 0.35 joules impact (equivalent to 0.25kg mass dropped from 140mm above the surface) |
| IK04  | protected against 0.5 joules impact (equivalent to 0.25kg mass dropped from 200mm above the surface)  |
| IK05  | protected against 0.7 joules impact (equivalent to 0.25kg mass dropped from 280mm above the surface)  |
| IK06  | protected against 1 joules impact (equivalent to 0.25kg mass dropped from 400mm above the surface)    |
| IK07  | protected against 2 joules impact (equivalent to 0.5kg mass dropped from 400mm above the surface) $$  |
| IK08  | protected against 5 joules impact (equivalent to 1.7kg mass dropped from 300mm above the surface)     |
| IK09) | protected against 10 joules impact (equivalent to 5.0kg mass dropped from 200mm above the surface)    |

protected against 20 joules impact (equivalent to 5.0kg mass dropped from 400mm above the surface)

protected against 0.14 joules impact (equivalent to 0.25kg mass dropped from 56mm above the surface)